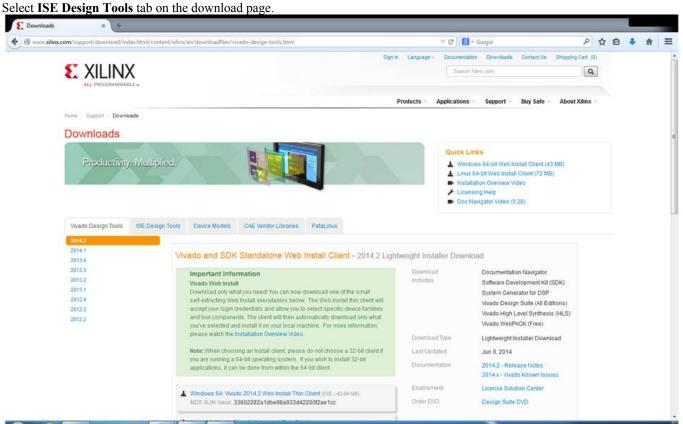
Note: - The instructions and images are specifically for Xilinx ISE WebPACK 14.7 on Windows. Windows 10 is not officially supported. Workarounds are reported: http://www.xilinx.com/support/answers/62380.html



Select version 14.7 and download ISE Design Suite specific to your OS version. Note: -

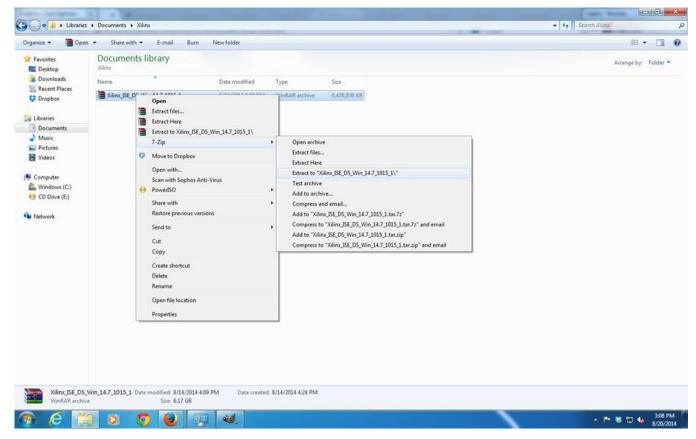
- 1. The top two options on the ISE Design Tools tab are: Multi-File Download: ISE Design and ISE Design Suite.
- 2. Under ISE Design Suite select the appropriate installer for your operating system:
  - a. Linux: Full Installer for Linux; and
  - b. Windows: Full Installer for Windows.
- 3. The installer files are very large (about 6 GB) hence downloading them will take time (sometimes more than an hour).

in a subberry subberry serimenti morest	ntml/content/xilinx/en/downloadNav/design-tools.html	7 C 8	+ Google	👂 合 自 🦊 🍵
		n Language - Documen	ation Downloads Contact Us In Xilna.com	Shopping Cart (0)
		Products Application	s - Support - Buy Safe -	About Xilinx -
Home : Support : Downloads				
Downloads				
Productivity, i Weado Design Tools	SE Design Tools Device Models CAE Vendor Libraries PetaLinux	► Ins / Lio	ux 64-bit Web Install Client (72 MB) alfation Overview Video Insing Help : Navigator Video (5 28)	k
Version				
14.7				
14.6 14.5	Multi-File Download: ISE Design - 14.7 Full Product Installation	n		
14.6 14.5 14.4 14.3 14.2	Last Updated October 2013 With the ISE Design Suite 14.7 release back in October of 2013, ISE has moved into the suistaining phase of its product life cycle. In the future, while	n Download Indudes	ISE Design Suite (All Edition Lab Tools: Standalone Insta Platform Studio and Embedo	llation
146 145 144 143 142 141 134 133	Last Updated October 2013 With the ISE Design Suite 14.7 release back in October of 2013, ISE has	Download	Lab Tools: Standalone Instal	llation ded
146 145 144 143 142 141 134	Last Updated October 2013 With the ISE Design Suite 14.7 release back in October of 2013, ISE has moved into the sustaining phase of its product life cycle. In the future, while there are no more planned ISE major releases, Xillinx will continue fra superior technical support and may release periodic updates and patches. Xillinx recommends signing up for "My Aleft" at http://www.xillinx.com/support	Download	Lab Tools: Standalone Insta Platform Studio and Embedo Development Kit Software Development Kit (S	llation ded
146 145 144 143 142 141 134 133 152 131 124	Last Updated October 2013 With the ISE Design Suite 14.7 release back in October of 2013, ISE has moved into the sustaining phase of its product life cycle. In the future, while there are no more planned ISE major releases, Xillinx will continue fra superior technical support and may release periodic updates and patches. Xillinx recommends signing up for "My Aleft" at http://www.xillinx.com/support	Download Includes	Lab Tools: Standalone Insta Platform Studio and Embede Development Kit Software Development Kit (S System Generator for DSP	llation ded
146 145 144 142 141 134 133 132 131 132 131	Last Updated October 2013 With the ISE Design Suite 14.7 release back in October of 2013, ISE has moved into the suisfaining phase of its product life cycle. In the future, while there are no more planned ISE major releases, Xilinx will continue its superior technical support and may release periodic updates and patches. Xilinx recommends signing up for "My Arths" at http://www.xilinx.com/support fanswers/18683.htm to keep you informed.	Download Includes Download Type	Lab Tools: Standalone Insta Platform Studio and Embede Development Kit Software Development Kit (S System Generator for DSP Full Product Installation	llation ded
146 145 144 143 142 141 134 133 152 131 124	Last Updated October 2013 With the ISE Design Suite 14.7 release back in October of 2013, ISE has moved into the sustaining phase of its product life cycle. In the future, while there are no more planned ISE major releases, Xilitx WII continue if's superior technical support and mary release pendicity updates and patches. Xilitx recommends signing up for 'By Alerts' at http://www.xilinx.com/support Janswers/19683.htm to keep you informed. All Pfatforms - Split Installer Base Image - File 1/4 (TAR012P - 1.55.08) MOS SUM Value: #078a08aba2b7110fa730c8b15067d6	Download Includes Download Type Last Updated	Lab Tools: Standalone Instal Platform Studio and Embede Development Kit Software Development Kit (S System Generator for DSP Full Product Installation Oct 23, 2013	illation ded SDK)
146 146 143 142 141 134 133 152 131 124 123 122	Last Updated October 2013 With the ISE Design Suite 14.7 release back in October of 2013, ISE has moved into the sustaining phase of the product the cycle. In the future, while there are no more planned ISE major releases, Xilinx will continue it is superior technical support and may release periodic updates and patches. Xilinx recommends signing up for 'by Akrith' at http://www.xilinx.com/support /answers/18683.htm to keep you informed. All Platforms - Split Installer Base Image - File 1/4 (TAR0229 - 1.85.08)	Download Includes Download Type Last Updated	Lab Tools: Standalone Instal Platform Studio and Embedo Development Kit Software Development Kit (S System Generator for DSP Full Product Installation Oct 23, 2013 14.7 - Release Notes	illation ded SDK)

Sign in to download the file, create a User ID if needed. Depending on your internet speed you can either download Xilinx ISE as a single .tar file or multiple .tar files. Here we assume that we have downloaded the single .tar file for Windows.

<b>£</b> XILINX		Sign in	Language -	Documentation Dov		Shopping Cart (0)			
ALL PROGRAMMABLE -			Product	s Applications	Support Buy	About Xilinx			
Sign in to Down	load File								
User ID					Why register? Get easy access to all needs when you regist				
Password	Forgot your password?	jn In			<ul> <li>Sign up for product</li> <li>Join Xilinx support</li> <li>Download software</li> <li>Order products and</li> <li>Get technical help</li> <li>Gain access to spe</li> </ul>	orums and tools tools cial content			
Note: Winx employees should	I Sign In using their Xitinx ID and p	answord.			Register for training     Create Account	and events			
@ Copyright 2014 Xiinx Inc.   1	rivacy   Trademarka   Legal   Sé	enap   Feedback	Confrict Us		<b>6</b> 8				

Extract the .tar archive using 7-Zip or WinRAR, here we use 7-Zip. Select the Xilinx ISE .tar archive, right-click and under 7-Zip select "Extract to "Xilinx\_ISE..." folder.



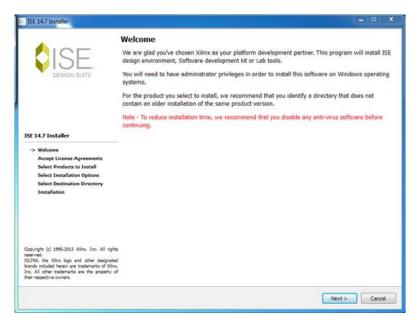
Right click on the "xsetup.exe" file in the folder to which the archive was extracted and select "Run as administrator".

Note: -Installation requires between 17 – 20 GB of disk space and takes time (again, sometimes more than an hour).

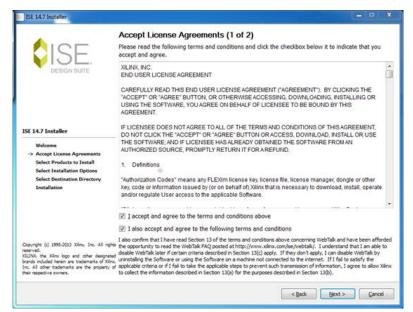
	Name j xine bin con data edk j idat	Move to Dropbox Scan with Sophos Anti-Virus PowerISO Share with Add to archive Add to "xsetup.rar"	<ul> <li>ied</li> <li>3:22 PM</li> <li>3:23 PM</li> <li>3:22 PM</li> <li>3:23 PM</li> <li>3:23 PM</li> </ul>	Type S File folder File folder File folder	äze	Arrange by: Folder
	Docu Xilinx_1s 3 xine 3 bin 3 con 3 data 3 edk 3 idat	7-Zip Move to Dropbox Scan with Sophos Anti-Virus PowerISO Share with Add to archive Add to "xsetup.rar"	Fied 3:22 PM 3:23 PM 3:22 PM	File folder File folder	ize	
	Xilinx_IS Name xine xine xine xine xine xine xine xine xine xine xine xine xine xine xine xine xine xine xine xine xine xine xine xine xine xine xine xine xine xine xine xine xine xine xine xine xine xine xine xine xine xine xine xine xine xine xine xine xine xine xine xine xine xine xine xine xine xine xine xine xine xine xine xine xine xine xine xine xine xine xine xine xine xine xine xine xine xine xine xine xine xine xine xine xine xine xine xine xine xine xine xine xine xine xine xine xine xine xine xine xine xine xine xine xine xine xine xine xine xine xine xine xine xine xine xine xine xine xine xine xine xine xine xine xine xine xine xine xine xine xine xine xine xine xine xine xine xine xine xine xine xine xine xine xine xine xine xine xine xine xine xine xine xine xine xine xine xine xine xine xine xine xine xine xine xine xine xine xine xine xine xine xine xine xine xine xine xine xine xine xine xine xine xine xine xine xine xine xine xine xine xine xine xine xine xine xine xine xine xine xine xine xine	Move to Dropbox Scan with Sophos Anti-Virus PowerISO Share with Add to archive Add to "xsetup.rar"	<ul> <li>B:22 PM</li> <li>B:23 PM</li> <li>B:22 PM</li> </ul>	File folder File folder	ize	Arrange by: Folder
Covinioads	Name j xine bin con data edk j idat	Scan with Sophos Anti-Virus PowerISO Share with Add to archive Add to "xsetup.rar"	<ul> <li>B:22 PM</li> <li>B:23 PM</li> <li>B:22 PM</li> </ul>	File folder File folder	ize	and go of the second
Recent Places  Dropbox  Libraries  Documents  Documents  Pictures  Videos	↓ xine ↓ bin ↓ con ↓ data ↓ edk ↓ idat	PowerISO Share with Add to archive Add to "xsetup.rar"	<ul> <li>B:22 PM</li> <li>B:23 PM</li> <li>B:22 PM</li> </ul>	File folder File folder	ize	
Dropbox     Libraries     Documents     Music     Pictures     Videos	Ji xine bin con data edk	Share with Add to archive Add to "xsetup.rar"	8:22 PM 8:23 PM 8:22 PM	File folder		
Chopbox  Libraries  Documents  Music  Pictures  Videos	idat	Add to archive Add to "xsetup.rar"	<ul> <li>B:23 PM</li> <li>B:22 PM</li> </ul>	File folder		
Libraries Documents Music Pictures Videos	) con () data	Add to "xsetup.rar"	3:22 PM			
Documents Music Pictures Videos	🗼 edk 🚞		2.22 014			
Music  Pictures  Videos	퉬 idat 📜	Compress and email	P(25 P/M	File folder		
Pictures     Videos			3:27 PM	File folder		
Videos		Compress to "xsetup.rar" and email	3:27 PM	File folder		
	🌡 ise	Restore previous versions	3:23 PM	File folder		
	🍌 labt	Send to	B:22 PM	File folder		
	퉬 Mic		3:22 PM	File folder		
	퉬 Mic	Cut	3:22 PM	File folder		
	🌲 msg	Сору	3:23 PM	File folder		
	🍌 plar	Create shortcut	3:23 PM	File folder		
	🍌 plar	Delete	3:22 PM	File folder		
	🌲 sysc 🎍 wet	Rename	3:27 PM 3:22 PM	File folder File folder		
	aute	Open file location	2:47 PM	Setup Information	1 KB	
	E xinf		2:50 PM	Application	741 KB	
	E xsetup	Properties		Application	748 KB	
xsetup Date n Application	modified: 10/ Size: 747	13/2013 2:50 PM Date created: 8/20/2 KB	014 3:27 PM			 - ▶ ¥ □ • 334 i

Provide administrator password, if needed.

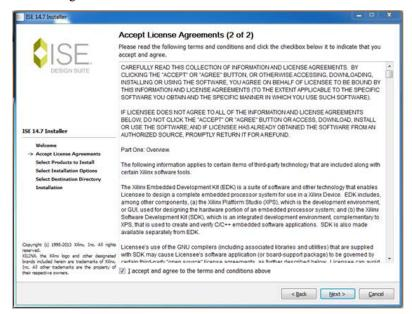
Click on "Next" to start installation.



Accept the license agreement and click "Next" to continue.



Accept the second part of license agreement and click "Next" to continue.



Select the products to install and click "Next". If you want to use the free edition select "ISE WebPACK" under editions, the other editions require a paid license or install the software as a 30-day trial edition.

ISE 14.7 Installer	- • ×
	Select Products to Install
EISE.	Edition List     ISE WebPACK     ISE Design Suite Logic Edition     ISE Design Suite Embedded Edition     ISE Design Suite DSP Edition     ISE Design Suite System Edition     Lab Tools - Standalone Installation
ISE 14.7 Installer	
Welcome Accept License Agreements -> Select Products to Install Select Installation Options Select Installation Installation	Disk Space Required : 17480 M8 Description of ISE WebPACK ISE WebPACK contains the most important tools you need for designing CPLDs and small to medium-sized PFGAs. Includes: ISE Design Tools (w/reduced device support), PlanAhead, Connectivity DSP IP. ChipScope Pro and The Embedded Development Rit will also be installed with WebPACK but are licensed separately (not included in a WebPACK license file).
Copyright (c) 1995-2013 Xilm, Inc. All rights reserved. XILTNX, the Xilmx logo and other designated brands included herein are trademarks of Xilm, Inc. All other trademarks are the property of their respective owners.	
	< gadk (gext > Cancel

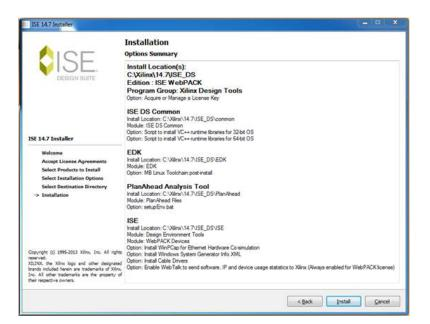
Select installation options and click "Next". You can go with the default selections.

Select Installation Options	
Select the desired installation options below. Selection of these opt programs being run at the conclusion of the installation process.	tions may result in additional
🗵 Use multiple CPU cores for faster installation	
Enabling this option will speed up installation but may slow down other active ap	plications.
Z Acquire or Manage a License Key	
Install WinPCap for Ethernet Hardware Co-simulation	
Enable webtaik to send software, IP and device usage statist	ics to Allina (Always inabled for W
1400	
	Select/Deselect A
Description of Acquire or Manage a License Key	
Mart Villey applications now enquire a lisense law file in order to	nue. Within colorition in apphlad
the Xilinx License Configuration Manager will be opened in orde a new license file or in managing an existing license file. If this	r to assist you either in acquiring is your first time using Xilinx ISE
	Select the desired installation options below. Selection of these opt programs being run at the conclusion of the installation process. <b>Use multiple CPU cores for faster installation</b> Enabling this option will speed up installation but may slow down other active as <b>Constall</b> WinPCap for Ethernet Hardware Co-simulation <b>Install WinPCap for Ethernet Hardware Co-simulation</b> <b>Install Cable Drivers</b> <b>Enable WebTalk to send ontware.</b> IP and device usage statist <b>enable WebTalk to send ontware.</b> IP and device usage statist <b>enable WebTalk to send ontware.</b> IP and device usage statist <b>enable WebTalk to send ontware.</b> IP and device usage statist <b>m</b> <b>Description of Acquire or Manage a License Key</b> <b>Most Xilinx applications now require a license key file in order to the Xilinx License Configuration Manager will be opened in order a new license file or in managing an existing license file. If this is Design Sule 14.7, it is highly recommended that you use this ap your license file.</b>

Select the location of the installation folder, you can either use the default "Destination Folder" or select another one and click "Next". You can keep the other options that are selected by default.

A	Select Destination	Directory			
SISE	Select the directory where	you want the software installed.			
DESIGN SUITE	C:\Xilinx		Browse		
	Install location(s) : C:\Xilinx\14.7\ISE_DS				
	Disk Space Required :	17480 MB			
	Disk Space Available :	46582 MB			
SE 14.7 Installer					
Welcome Accept License Apreements					
Select Products to Install Select Installation Options	Create Start Menu and	Desktop Icons			
-> Select Destination Directory	Select a Program Folder				
Installation	This name will appear in t	he Start Menu > Programs list.			
	Xilinx Design Tools				
	Tool preferences and fi	le association			
	Import tool preferences from pr	evious version and change project file as	sociation to ISE WebPACK 14.7		
Copyright (c) 1995-2013 Xilmu, Inc. All ris eserved. ILLINX, the Xilmu logo and other designa rands included herein are trademarks of XI or. All other trademarks are the property heir respective owners.	ted Inv.				

Click "Install" to continue with the installation process.

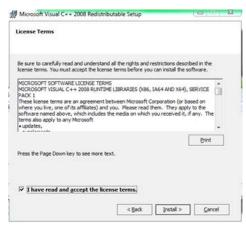


During installation, if, Microsoft Visual C++ Redistributable Setup window pops up click "Next" to continue.

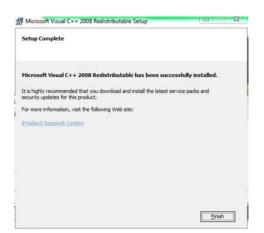
**Note:** - Many different tools use Microsoft Visual C++ Redistributables. Hence if these redistributables exist on your PC then Xilinx ISE will ask you to install these.

1	Microsoft Visual C = + 2008 Redistributable Setup	0	- X	
	Welcome to Microsoft Visual C++ 2008 Redistributable Setup			
	This wizard will guide you through the installation process.			
		Next > Ca	ncel	
		Gevr >	auer -	

Accept the license terms and click "Next" to continue.



Click "Finish" to complete Microsoft Visual C++ Redistributable Setup.



During installation, if, WinPcap setup installer window pops up click "Next" to continue.



Click "Next" to continue.

Welcome to the WinPcap 4.1.1 Setup Wizard
This Wizard will guide you through the entire WinPcap installation. For more information or support, please visit the WinPcap home page.
http://www.winpcap.org

Click "I Agree" to accept the license agreement and continue with the installation.

Press Pag	e Down to see th	e rest of the agree	ement.		
Copyright		NetGroup, Politec CACE Technologie			â
		ource and binary f e following condition		hout modification, an	e
conditions 2. Redistr	s and the followin ributions in binary	g disclaimer. form must reprod	luce the above o	right notice, this list o pyright notice, this i ind/or other materials	ist of
If you acc	ept the terms of	the agreement, d	ck I Agree to cor	tinue. You must acce	ept the

Click "Install" to install the drivers. After the drivers are installed, on the popup window click "Finish" to complete the driver installation.



Disconnect any Xilinx boards and cables, if connected, and click "OK" to continue.

lease disconnect all Xilinx Platform ( ables from this system before contin	Cable USB or Evaluation Platform JTAG
	ising.

Click "Install" to install device software from Jungo.

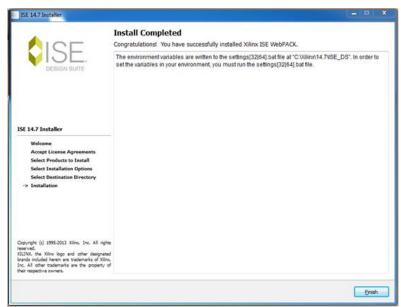
1	Windows Security Would you like to install this device software?
•	Name: Jungo Publisher: Jungo LTD
	Always trust software from "Jungo LTD". Install Don't Install
1	You should only install driver software from publishers you trust. How can j     decide which device software is safe to install?

Click "Install" to install device software from Xilinx.

W	indows Security		×
Wo	ould you like to install this devic	e softwa	re?
	Name: Xilinx, Inc. Publisher: Xilinx		
23	Always trust software from "Xilinx".	Install	Don't Install
۲	You should only install driver software fr		ers you trust. <u>How</u>

Finish installation by clicking "Finish".

Note: -You can use Xilinx ISE with the default environment variables. But, if interested you can set environment variables, ex. Home directory, by changing settings in the .bat file located inside the installation directory. If the installation directory is C:\Xilinx and the version was 14.7 then the .bat files are located at C:\Xilinx\14.7\ISE\_DS. If using 64-bit OS modify settings64.bat and if using 32-bit OS modify settings32.bat files respectively. Xilinx ISE can be used with the default setting in the settings batch file. Make changes to the .bat file only if you know what you are doing. We will not be able to help if you have any issues.



Select "Get Free Vivado/ISE WebPACK License" under the "Acquire a License" tab in the Xilinx License Configuration Manager window that pops up and click "Next" to continue.

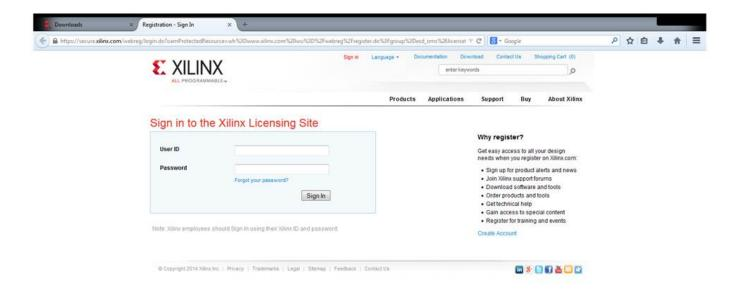
cquire a License	Manage Licenses	Borrow/Restore Licenses	Return Licenses	Internet Settings	
Select one of the					
	30 Day Trial (No Bitstre	(me			
	do/ISE WebPack Licen				
Start 30 Day					
Get My Purch					
C Locate Existin					
Description of the	above selected option				
for Vivado/ISE W the license. For r Note: WebTalk is license. If a desi	lebPack. Once your lio nore information on Vi- always enabled for W	ense file is generated, the "Ma vado/ISE WebPack, including s ebPACK users. WebTalk ignore ntained in WebPACK and a We	nage Xilinx Licenses" t upported devices and ts user and install pref	n to the XIIIXx website where y ab will open to manually you to co applications, please visit tww. renner when a bittoem is gen bible, the WebPACC locnse will a	onfigure your system to use xilinx.com. herated using the WebPACK.

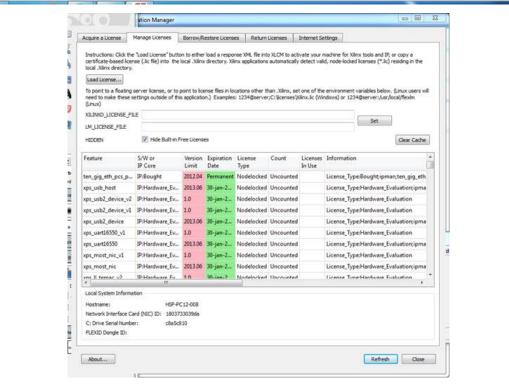
**NOTE:** - Xilinx might change the description of the products for which licenses are generated. If "Get Free Vivado/ISE WebPACK License" is not listed under options, search for a product whose name includes the terms "Free", "ISE" and "WebPACK".

Click "Connect Now" on the popup window with the System Information.

Local System Information	
Hostname:	HSP-PC12-008
Network Interface Card (NIC) ID:	1803733039da
C: Drive Serial Number:	c8a5c810
FLEXID Dongle ID:	

This should open the licensing site at Xilinx, and "Manage Licenses" tab in "Xilinx License Configuration Manager".





Sign in to the Xilinx Licensing site, if needed. In the Xilinx Product Licensing webpage under the "Create New Licenses" tab select "ISE WebPACK License" and click Generate Node-Locked License.

Cownloads	× E Xilinc Software and IP Lice × +									
①      ①      ①     ①     ①     ①     ①     ①     ①     ①     ①     ①     ①     ①     ①     ①     ①     ①     ①     ①     ①     ①     ①     ①     ①     ①     ①     ①     ①     ①     ①     ①     ①     ①     ①     ①     ①     ①     ①     ①     ①     ①     ①     ①     ①     ①     ①     ①     ①     ①     ①     ①     ①     ①     ①     ①     ①     ①     ①     ①     ①     ①     ①     ①     ①     ①     ①     ①     ①     ①     ①     ①     ①     ①     ①     ①     ①     ①     ①     ①     ①     ①     ①     ①     ①     ①     ①     ①     ①     ①     ①     ①     ①     ①     ①     ①     ①     ①     ①     ①     ①     ①     ①     ①     ①     ①     ①     ①     ①     ①     ①     ①     ①     ①     ①     ①     ①     ①     ①     ①     ①     ①     ①     ①     ①     ①     ①     ①     ①     ①     ①     ①     ①     ①     ①     ①     ①     ①     ①     ①     ①     ①     ①     ①     ①      ①     ①     ①     ①     ①     ①      ①      ①      ①      ①      ①      ①      ①      ①      ①      ①      ①      ①      ①      ①      ①      ①      ①      ①      ①      ①      ①      ①      ①      ①      ①      ①      ①      ①      ①      ①      ①      ①      ①      ①      ①      ①      ①      ①      ①      ①      ①      ①      ①      ①      ①      ①      ①      ①      ①      ①      ①      ①      ①      ①      ①      ①      ①      ①      ①      ①      ①      ①      ①      ①      ①      ①      ①      ①      ①      ①      ①      ①      ①      ①      ①      ①      ①      ①      ①      ①      ①      ①      ①      ①      ①      ①      ①      ①      ①      ①      ①      ①      ①      ①      ①      ①      ①      ①      ①      ①      ①      ①      ①      ①      ①      ①      ①      ①      ①      ①      ①      ①      ①      ①      ①      ①      ①      ①      ①      ①      ①      ①      ①      ①      ①      ①      ①      ①      ①      ①      ①      ①      ①      ①      ①      ①      ①      ①      ①      ①      ①      ①      ①      ①      ①      ①      ①      ①      ①      ①      ①      ①      ①      ①      ①      ①      ①      ①      ①      ①      ①      ①	itlenow.com/AcrossUser/main.gsp?licenseType=2&product=0451108&tab=&uuid=&				S = Google		م م	2	5 +	Ĥ
		Wy Account   Sign Out	Language *	Documentation	enter keyw					
		Products	Applicatio	ns Supp	ort Bu	y About Xilinx				
	Home: Susced: Product Licensing Create New Product Licensing Licenses	Manage								
	Create New Licenses Manage Licenses Legacy Licensing	Licenses				🚺 Help				
	Hare a Voucher to Redeem? () enter voucher code Redeem New.			to Charge core	s catalog	Search Now				
	Create a New License File Create a new license file by making your product selections from the table	below 7								
	Certificate Based Licenses	Туре	License	Available	Status	Subscription				
				Seats		End Date				
	EE WebPACK License     PrtsLinux Tools License	Certificate - No Charge Certificate - Evaluation	Node	1/1	Current	None 365 days				
	Vivado HLS Evaluation License	Certificate - Evaluation	Node	1/1	Current	30 days				
		List of								
		Produ	cts							
	Generate Node-Locked License									
	Activation Based Licenses									
	Important Information The advision licensing section below is disabled either because V Advision Request ID has already been used to generate a license.					se the				

**NOTE: -** Xilinx might change the description of the products for which licenses are generated. If "ISE WebPACK License" is not listed under products, search for a product whose name includes the terms "ISE" and "WebPACK".

On the popup window click "Next"

<ul> <li>D A https://xilino.ent</li> </ul>	titlenow.com/AcrossUser/main.gsp?licenseType	= 28 products 04	511088tab=8tuuid=8t				• C 🗧 🗧 •	Google		م	☆ 🛍	•	A	=
	<b>£</b> XILINX			My Account   Sign	Out Longs	age - Doo	comentation	Downlo						
	ALL PROGRAMMABLE.	Generate No Fields marked v	de License ith an asterisk * are required	i.,				Buy	About Xilimx					
	Home : Support : Product Licensin	1 PRODUC	T SELECTION											
	Product Licensin	Product Selections *	Product	Туре	Available Seats	Subscription End Date	Requested Seats							
			ISE WebPACK License	No Charge	1/1	None	3		🛞 Help					
	Create New Licenses Mana													
	Have a Voucher to Rede													
	enter voucher code	2 SYSTEM	INFORMATION						Search Now					
	Create a New License File	-												
	Create a new license file by mak	License Host ID * 12	Node											
	Certifcate Based License	HUSLID (1)	Any					-						
	Product							8	Subscription End Date					
	V ISE WebPACK License							nt.	None					
	PetaLinux Tools License	2						nt	365 days					
	Vivado HLS Evaluation Licena	3 COMMEN	TS					nt	30 days					
		Comments 1												
	Generate Node-Locked License													
	Activation Based License	Next Res	t <u>Cancel</u>											
	▲ Important Informatio													

On the Review License Request window click "Next"

(C) A https://xilino.en	titlenow.com/AcrossUser/main.gsp?licenseType	= 28tproducts: 04511088ttab	r&uuid=&				7 C 8+	Googl	e.		P	☆ 自	÷	A	=
			My .	Account ( Sig	o Out	anguage * 1	Documentation		nioads Conta nywords	ct Us					
				Pro	ducts	Applications	Support		Buy About	Xilinx					
	Home : Support : Product Licensin	Generate Node License	2												
	Product Licensin	4 REVIEW LICENSE R	EQUEST												
		Product Selections								🖲 Help					
	Create New Licenses Manag	Product		Subscription End Date	Available Seats	Requested Seats									
	Have a Voucher to Rede	ISE WebPACK License			1/1	1		g	Search Now						
	Create a New License File	System Information													
	Create a new license file by mak	License Noc Host ID ANY													
	Certifcate Based License														
	Product							8	Subscriptio End Date	n					
	V ISE WebPACK License							int	None						
	PetaLinux Tools License							int	365 days						
	Vivado HLS Evaluation Licens	Note: WebTalk is always e bitstream is generated usi and a WebPACK license is information on WebTalk, gr Previous Next Cancel	available, the WebPAC	se. If a design X license will	is using a	device contained	I IN WEDPACK	nt	30 days						
	Generate Node-Locked License														
	Activation Based License														
	Important Information     The adivation licensing se		er because Vivado Lic	ense Manaoer	was pol-	sed to iniliate thi	s web session o	r bec	ause the						

The license file is mailed to your email address used for the Xilinx account. You can now download the license file from your email inbox.

**Note:** -If you have previously downloaded a license for this product (ISE WebPACK License) you will observe that the product is not listed under "Create New Licenses" tab on the **Product Licensing** page, as observed in the figure below.

🐔 Downloads	× £ Xilino: Software and IP Lice × +										
🗲 🛈 〉 🖴 https://xilinx.er	<b>titlenow.com</b> /AcrossUser/main.gsp?licenseType=2&product=0451108&tab=&uuid=&			7 C	S = Google		٩	☆□	÷	÷	-
		My Account   Sign Out	Language *	Documentation	on Downk						
		Products	Applicatio	ns Supp	ort Bu	y About Xilinx					
	Home: Buscad: Product Licensing Create New Product Licensing Licenses	Manage									
	Create New Licenses Manage Licenses Legacy Licensing	Licenses				🚺 Help					
	Hare a Noucher to Redeem? () construction accommon enter voucher code Redeem Now.		d No Charge C valuation and I cific cores to ta	to Charge core	s catalog	Search Now					
	Create a New License File										
	Create a new license file by making your product selections from the table to Certificate Based Licenses	below T									
	Product	Type	License	Available Seats	Status	Subscription End Date					
	PetaLinux Tools License	Certificate - Evaluation	Node	1/1	Current	365 days					
	Vivado HLS Evaluation License	Certificate - Evaluation	Node	1/1	Current	30 days					
		List of									
	Denerate Node-Lacked License.	Produ	cts								
	Activation Based Licenses										
	Important Information     The activation licensing section below is disabled either because Vi     Activation Request IC has already been used to generate a license.	vado License Manager was no Please see http://www.xilinx.co	t used to initial	e this web ses:	sion or becau	se the					

The license for "ISE WebPACK License" is listed under Manage Licenses tab, shown in the figure below.

🐔 Downloads 🛛 🗙	E Xilinx: Software and IP	like × +												
• 0 A https://xilinx.entitlenows	com/AcrossUset/main.gsp?lic	enseType=2&product=0	451108-8tab=-8cuuid=1	ði.		7 C	- Google			۹.	☆ 10	•	Ĥ	=
	Home : Suscot : Product Product Lice Create New Licenses Manage License Files	nsing Crea Licer	te New ISES	Mana					() Help					ſ
	Host Name	Host Type	Host D	License Type	05	Created By	Creat	ed Date						
	1 C	1.1		Node		BASAWARAJ BA	SA 20 A	UG 2014						
	•	1.1	•	Node		BASAWARAJ BA	LSA 09 FE	8 2014						
				Node		BASAWARAJ BA BASAWARAJ BA		VG 2011						
	null null Comments	Node BASAN Product	IARA) BASAWARA)		Type	20 AUG 201 Status	4 Subscription	Activated						
							End Date	Seats						
		ISE Web	PACK License		Certificate - No Charge	e Current	None	1						
	Download	L/ E-mail		ISE	WebPACK L	icense								
	• 🖻 🖻 🗂						Į	Modify Licens	и.					

To obtain the license:

- 1. Select the specific product, "ISE WebPACK License"
- 2. Click on either the **Download** or **E-mail** icons at the bottom-left (and high lightened in the figure above). Use **Download** to directly download the license file and use **E-mail** to mail yourself a copy of the license file.

Note: -If you have the license file previously downloaded (or received as an e-mail attachment) you can still use the same.

After the license (.lic) file has been downloaded, on the "Xilinx License Configuration Manager" under the "Manage Licenses" tab click on "Load License ..."

local .Xilinx directory.	se (.lic file) into the	Parade strategy	an earth is his		data indication)	900001100	e, none to new	the des ( stat	Contrary in the
Load License									
To point to a floating : need to make these s (Linux)									
XILINKO_LICENSE_FI	E								1
LM_LICENSE_FILE	Ĩ.							Şet	1
HIDDEN	V Hide Built-in F	ree Licens	es						Clear Cache
Feature	S/W or IP Core	Version Limit	Expiration Date	License Type	Count	Licenses In Use	Information		
ten_gig_eth_pcs_p	IP:Bought	2012.04	Permanent	Nodelocked	Uncounted		License_Type	Boughtipma	n,ten_gig_eth
xps_usb_host	IP:Hardware_Ev	2013.06	30-jan-2	Nodelocked	Uncounted		License_Type	Hardware_Ev	valuation;ipma
xps_usb2_device_v2	IP:Hardware_Ev	1.0	30-jan-2	Nodelocked	Uncounted		License_Type	Hardware_Ev	aluation
xps_usb2_device_v1	IP:Hardware_Ev	1.0	30-jan-2	Nodelocked	Uncounted		License_Type	Hardware_Ev	aluation
xps_usb2_device	IP:Hardware_Ev	2013.06	30-jan-2	Nodelocked	Uncounted		License_Type	Hardware_Ev	aluation;ipma
xps_uart16550_v1	IP:Hardware_Ev	1.0	30-jan-2	Nodelocked	Uncounted		License_Type	Hardware_Ev	aluation
xps_uart16550	IP:Hardware_Ev	2013.06	30-jan-2	Nodelocked	Uncounted		License_Type	Hardware_Ev	aluation;ipma
xps_most_nic_v1	IP:Hardware_Ev	1.0	30-jan-2	Nodelocked	Uncounted		License_Type	Hardware_Ev	aluation
xps_most_nic	IP:Hardware_Ev	2013.06	30-jan-2	Nodelocked	Uncounted		License_Type	Hardware_Ev	aluation;ipma
vns II temac už	ID-Hardware Fv	10	30-ian-2	Nodelocked	Uncounted		License Tune	Hardware Fu	aluation +
Local System Informa	tion								
Hostname:	HSP-P	C12-008							
Network Interface Ca		33039da							
C: Drive Serial Number	r: c8a5ci	310							

On the popup window navigate to the license file that you just downloaded select the license file and click "Open".

E Xilina License Configurat	ion Manager	and Theorem Theorem	- X -		As Mind-	A (
G . Admini	strator + Downloads		P	a and IP, or copy a	AB AuBbCr. A Calegore	
Organize • New fol	der Name	Dete modified	Туре	es (*.k) residing in the	stating	
Cestop Connicad: Connicad	3 Xilm	2.09/2014 30:01, PM	License	ns below. (Jinux uons nil nr.) ur fuor (feußi Genr Gadre ) pht ipman.ten. pig. eth	om your email inbox. age Licenses" tab click on "Load	
nperwoot nee vi ana npermont nie ana	name Xilina Aardware Es. 10 30 jaar Aardware Es. 2013.06 30 jaar	2. Nodelocked Uncounted	Cancel Icense, Type Ha Icense, Type Ha	Inere, Liebustion (pme Inere, Evaluation Inere, Evaluation Inere, Evaluation (pme Inere, Evaluation) (prese, Evaluation (prese, Evaluation) (prese, Evaluation)		
Local System Information	P Sesare PC CD 013500594482,0012364 cB0175ce			,		
About				Arhesh Quee	1212 (3 (3) (3) (4) 100% (-) (-)	

If the installation was successful a window showing "License installation was successful" pops up. Click "OK".

Z Xilinx	License Configuration Man
()	License installation was successful.
	ОК

Click "Close" to close "Xilinx License Configuration Manager".

Load License To point to a floating se need to make these set (Linux) X1LINKD_LICENSE_FILE	ttings outside of this					one of the	environment	variables below.	A louve under a will
need to make these set (Linux)	ttings outside of this					one of the	environment	variables below.	A lours unere will
XILINKO_LICENSE_FILE				12378901101	C: Vicenses (Xi	inx.lic (Win			
	2							_	
LM_LICENSE_FILE	1							Şet	
HIDDEN	V Hide Built-in F	ree License	28						Clear Cache
	S/W or IP Core	Version Limit	Expiration Date	License Type	Count	Licenses In Use	Informatio	n	ĺ
PlanAhead	S/W	2015.08	Permanent	Nodelocked	Uncounted		bb593707,1	SE_WebPACK, se	oftware, perma
xps_usb_host	IP:Hardware_Ev	2013.06	30-jan-20	Nodelocked	Uncounted		License_Typ	pe:Hardware_E	valuation; ipm.
xps_usb2_device_v2	IP:Hardware_Ev	1.0	30-jan-20	Nodelocked	Uncounted		License_Typ	pe:Hardware_E	valuation
xps_usb2_device_v1	IP:Hardware_Ev	1.0	30-jan-20	Nodelocked	Uncounted		License_Typ	pe:Hardware_E	raluation
xps_usb2_device	IP:Hardware_Ev	2013.06	30-jan-20	Nodelocked	Uncounted		License_Typ	pe:Hardware_E	valuation; ipm.
xps_uart16550_v1	IP:Hardware_Ev	1.0	30-jan-20	Nodelocked	Uncounted		License_Typ	pe:Hardware_E	valuation
XC7Z010	s/W	2015.08	Permanent	Nodelocked	Uncounted		ьь593707,1	SE_WebPACK, se	oftware, perma
xps_uart16550	IP:Hardware_Ev	2013.06	30-jan-20_	Nodelocked	Uncounted		License_Typ	pe:Hardware_E	aluation; ipm.
xC7Z030	s/w	2015.08	Permanent	Nodelocked	Uncounted		ьь593707,1	SE_WebPACK, se	oftware, perma
	ID-Handware Fu	2013.05	30-ian-20	Modelorked	Uncounted		License Tu	ne-Hardware Fi	aluation inm.
xC7Z030	S/W IP-Hardware, Fv.	2015.08	Permanent	Nodelocked	Uncounted		ьь593707,1	SE_WebPACK, se	oftware, per